
THE
GEORGE BENSON
METHOD

POCKET BOOK

BY GEORGE BENSON & PETER FARRELL



Static Minor Lines

THE GEORGE BENSON METHOD

POCKET BOOK

Static Minor Lines

By
George Benson & Peter Farrell

Authors

GEORGE BENSON & PETER FARRELL

Editing, Book Design, Music Engraving,
Music Transcriptions

FILIFE FARIA

Music Notation Editing

FILIFE FARIA, PETER FARRELL

Text Editing

PETER FARRELL & FILIFE FARIA

Art, Photo Editing & Cover Design

FILIFE FARIA & MARINA FARIA

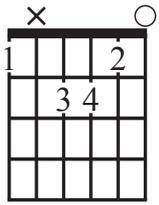
Photography

FILIFE FARIA

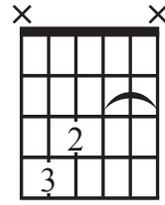
Copyright © 2023 by Jupiter Musical Group.

International Copyright Secured. All rights reserved. No part of this book may be reproduced in any form or by any means without the prior permission of the publisher.

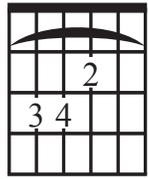
Table of Symbols



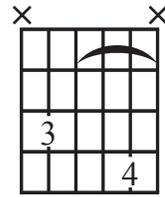
1 = index ○ = Open String
 2 = middle × = Muted String
 3 = ring
 4 = pinky




→ = Bar the *E, B, G* strings with index finger



→ = Bar all the strings with index finger




5 fr. → = Lowest chord's Fret Number




→ = left hand fingers


▣ = Down Stroke



V = Up Stroke



S = Slide



P = Pull off



H = Hammer On

About Static Minor Ideas

If you want to become a great improviser, there is no way to run away from spending some time with static minor chords. No, we are not talking about mastering the Pentatonic or Dorian scale only. We are talking about combinations between tonal and superimposed ideas that can make your lines much more “colorful” than simply scales.

Although this pocket book is amazing, it is not a step-by-step method. It's the result of many combinations and concepts that can be found in a revolutionary system called "The George Benson Method".

Therefore, for those who want fast and solid results to master the improvisation over static minor chords, we highly recommend you buy The George Benson Method books or video lessons. They are the step-by-step "gold mine" to understand and master George Benson's knowledge and concepts.

**The following lines
can be played
over any Static Dm**

10654

Line #1

Musical notation for Line #1, featuring a treble clef staff with a 4/4 time signature and a guitar TAB staff below it. The treble staff contains a melodic line with various fingerings (e.g., 2 4 2 1, 3 2 1, 1 3 2 1, 1 3 2 1, 1 2 3 1, 2 2 3 1, 4 1) and a triplet. The TAB staff shows fret numbers (e.g., 8-10-8-7, 11-10-9-8, 9-7, 10-9-8-7-10-9, 7-9-10-8-9-10-10, 8-12-10) and includes markings for 'H P P' and 'V'.

Line #2

Musical notation for Line #2, featuring a treble clef staff with a 4/4 time signature and a guitar TAB staff below it. The treble staff contains a melodic line with various fingerings (e.g., 1 2 1 3 2 1 3 2 1 1 3 3 2 1, 4 3 2 1, 1 2 1 3 2 3 1 2 1 1) and a triplet. The TAB staff shows fret numbers (e.g., 7, 8, 7-10, 9-7, 10-9-8-7, 9-10, 8-12-11-10-9, 8, 9-7, 10-9, 10-7, 8-7-5) and includes markings for 'V' and 'S'.

Line #3

Musical notation for Line #3, featuring a treble clef staff with a 4/4 time signature and a guitar TAB staff below it. The treble staff contains a melodic line with various fingerings (e.g., 3 4 1 2 4, 1 2 3 1 3, 2 1 2, 1 4 3 2, 1 3 1 3 2 3 2, 1 4 1 2 1, 2 3 4 1, 1 3) and a triplet. The TAB staff shows fret numbers (e.g., 4, 5, 2-3-5, 2-4-5, 3-5-4-3, 5-4, 8-7-6, 5-7-5, 8-7-8, 7, 6-9-6-7, 4-5-6-7, 4, 5-7) and includes markings for 'V'.

Line #4

Musical notation for Line #4, featuring a treble clef staff with a 4/4 time signature and a bass clef staff with fret numbers. The treble staff includes fingering numbers (1-4) and a 'P' marking. The bass staff includes fret numbers (8-13) and 'V' markings.

Line #5

Musical notation for Line #5, featuring a treble clef staff with a 4/4 time signature and a bass clef staff with fret numbers. The treble staff includes fingering numbers (1-4) and a '3' marking. The bass staff includes fret numbers (4-8) and 'V' markings.

Line #6

Musical notation for Line #6, featuring a treble clef staff with a 4/4 time signature and a bass clef staff with fret numbers. The treble staff includes fingering numbers (1-4) and a '4' marking. The bass staff includes fret numbers (9-13) and 'V' markings.

Line #7

Musical score for Line #7, measures 1-19. The score is written in 4/4 time and includes a treble clef. The notation features a mix of eighth and sixteenth notes, often beamed together. Fingerings are indicated by numbers 1-4 above the notes. The guitar-specific notation includes 'V' for vibrato, 'H' for harmonics, and 'P' for palm mutes. The fretboard diagram shows fingerings for frets 8, 9, 10, 12, 13, and 14. A measure rest is present at the end of the line.

Line #8

Musical score for Line #8, measures 20-33. The score is written in 4/4 time and includes a treble clef. The notation features a mix of eighth and sixteenth notes, often beamed together. Fingerings are indicated by numbers 1-4 above the notes. The guitar-specific notation includes 'V' for vibrato, 'H' for harmonics, and 'P' for palm mutes. The fretboard diagram shows fingerings for frets 9, 10, 11, 12, 13, 14, and 15. A measure rest is present at the end of the line.

Line #9

Musical notation for Line #9, measures 1-25. The piece is in 4/4 time. The notation includes a treble clef, a key signature of one flat (B-flat), and a common time signature. The first system contains measures 1-15, and the second system contains measures 16-25. Fingerings are indicated by numbers 1-3 above notes. The bass line includes fret numbers (e.g., 12, 10, 9, 11, 12, 9, 10, 12, 10, 10, 13, 11, 12, 13) and technical markings such as 'V' (vibrato), 'S' (slide), and '3' (triplets).

Line #10

Musical notation for Line #10, measures 1-25. The piece is in 4/4 time. The notation includes a treble clef, a key signature of one flat (B-flat), and a common time signature. The first system contains measures 1-15, and the second system contains measures 16-25. Fingerings are indicated by numbers 1-3 above notes. The bass line includes fret numbers (e.g., 10, 10, 8, 12, 11, 10, 13, 10, 10, 9, 12, 12, 10, 9, 10) and technical markings such as 'V' (vibrato), 'P' (pizzicato), 'S' (slide), and '3' (triplets).

Line #11

1 2 3 2 1 3 1 3 1 3 1 3
5 7 8 7 5 7 4 7 5 7 5 8 6 8 5 8

2 3 2 1 4 3 2 1 1 2 3 1 3 2 3 1 1
7 8 7 5 9 8 7 6 5 5 6 5 7 7 8 5 7 7 8 5 5

Line #12

2 3 2 1 4 4 4 4 2 1 4 3 2 1 3 1 3
2 3 2 1 5 6 7 8 6 5 8 7 6 5 7 5 8

1 2 1 1 2 2 3 1 1 2 3 4 3 2 1 3 1 2 1 3 2 3 1 2 1 1
7 8 7 7 9 10 10 8 7 8 9 10 9 8 7 10 8 9 7 10 9 10 7 8 7 5 5

Line #13

1 4 2 1 1 2 3 1 1 3 1 1 4 2 1 3

V V V V V V V V

2 5 3 2 1 4 5 2 3 7 5 5 8 6 5 7

38 1 3 1 3 2 1 1 3 2 1 3 2 1 (3) 4 1 2

38 V V V V V V V V

5 7 5 8 7 6 5 8 7 5 8 7 5 8 5 6

(2) 3 3 2 1 4 1 2 1 2 3 4 1 1

V V V V V V V

7 8 7 6 9 6 7 5 6 7 8 4 5

Line #14

The first system of musical notation for Line #14, measures 1-4. The top staff is in 4/4 time and contains a melodic line with fingerings: 3, 2, 1, 3, 2, 1, 3, 2, 1, 2, 3, 2, 1, 3, 2, 1. The bottom staff shows chordal accompaniment with fingering numbers: 7, 6, 5, 8, 7, 5, 8, 7, 6, 6, 7, 6, 5, 7, 6, 5. Vertical bar lines are present above the notes in the bottom staff.

The second system of musical notation for Line #14, measures 5-8. The top staff continues the melodic line with fingerings: 1, 2, 3, 1, 1, 4, 2, 1, 1, 2, 3, 1, 1, 4, 3, 2. The bottom staff shows chordal accompaniment with fingering numbers: 4, 6, 7, 5, 4, 7, 5, 4, 3, 4, 5, 3, 2, 5, 4, 3. Vertical bar lines are present above the notes in the bottom staff.

The third system of musical notation for Line #14, measures 9-12. The top staff continues the melodic line with fingerings: 1, 4, 2, 1, 1, 3, 2, 1, 1. The bottom staff shows chordal accompaniment with fingering numbers: 2, 5, 3, 2, 4, 7, 6, 5, 4, 3, 3. Vertical bar lines are present above the notes in the bottom staff.

Line # 15

43

43

43

43

Line # 16

The musical score for Line # 16 is presented in a 4/4 time signature. It consists of three systems of notation, each with a melodic line in a treble clef and a corresponding guitar tablature line below it.

System 1: The melodic line begins with a sequence of notes: G4 (fingering 2), A4 (3), B4 (2), C5 (1), B4 (4), A4 (3), G4 (2), F#4 (1). The tablature below shows the fret positions: 8, 9, 8, 7, 10, 9, 8, 6. This system includes various techniques marked with 'V' (vibrato) and 'H' (harmonic).

System 2: The melodic line continues with: G4 (2), A4 (2), B4 (3), C5 (1), B4 (3), A4 (4), G4 (3), F#4 (1), G4 (3), F#4 (1), E4 (2), D4 (1), C4 (1), B3 (4). The tablature shows: 9, 10, 10, 8, 12, 13, 12, 10, 13, 10, 9, 12, 11, 10, 9, 12. This system includes techniques marked with 'V', 'H', and 'P' (palm mute).

System 3: The melodic line concludes with: G4 (2), A4 (3), B4 (1), C5 (3), B4 (2), A4 (3), G4 (1), F#4 (3), E4 (1). The tablature shows: 10, 10, 8, 10, 9, 10, 7, 8, 7, 8, 5. This system includes techniques marked with 'V'.

The score is marked with measure numbers 48, 49, and 50 at the beginning of each system. A large, faint watermark '106' is visible across the middle of the page.

Line # 18

1 4 2 1 4 1 4 2 1 4 1 3 2 1 1 4 1 2

H V H V H V V

3 5 3 2 5 2 5 3 2 5 2 5 4 3 2 5 2 3

2 1 3 2 1 4 3 2 1 3 4 1 2 4 1 2

S V P V V V V V

3 4 3 2 5 4 3 2 4 5 2 3 5 2 4

3 1 1 4 3 2 1 3 1 3 2 3 1 1

S V V V V

5 3 5 8 7 6 5 7 5 8 7 8 5 5

Line # 19

The first system of music for Line # 19 consists of two staves. The top staff is in treble clef with a 4/4 time signature. It contains four measures of music. The first measure has notes G4, A4, B4, C5 with fingerings 3, 1, 2. The second measure has notes B4, A4, G4, F4 with fingerings 2, 3, 1, 2. The third measure has notes E4, D4, C4, B3 with fingerings 1, 4, 3, 2. The fourth measure has notes A3, G3, F3, E3 with fingerings 1, 4, 1, 2. The bottom staff is in bass clef and contains four measures of music. The first measure has notes G2, F2, E2, D2 with fingering 8. The second measure has notes C2, B1, A1, G1 with fingering 5. The third measure has notes F1, E1, D1, C1 with fingering 6. The fourth measure has notes B0, A0, G0, F0 with fingering 7. The fifth measure has notes E1, D1, C1, B0 with fingering 8. The sixth measure has notes A0, G0, F0, E0 with fingering 5. The seventh measure has notes D0, C0, B0, A0 with fingering 4. The eighth measure has notes G0, F0, E0, D0 with fingering 8. The ninth measure has notes C0, B0, A0, G0 with fingering 7. The tenth measure has notes B0, A0, G0, F0 with fingering 6. The eleventh measure has notes E0, D0, C0, B0 with fingering 5. The twelfth measure has notes A0, G0, F0, E0 with fingering 8. The thirteenth measure has notes D0, C0, B0, A0 with fingering 5. The fourteenth measure has notes G0, F0, E0, D0 with fingering 6.

The second system of music for Line # 19 consists of two staves. The top staff is in treble clef and contains four measures of music. The first measure has notes G4, A4, B4, C5 with fingerings 3, 3, 2, 1. The second measure has notes B4, A4, G4, F4 with fingerings 4, 4, 3, 2. The third measure has notes E4, D4, C4, B3 with fingerings 1, 4, 3, 2. The fourth measure has notes A3, G3, F3, E3 with fingerings 1, 3, 2, 1. The bottom staff is in bass clef and contains four measures of music. The first measure has notes G2, F2, E2, D2 with fingering 7. The second measure has notes C2, B1, A1, G1 with fingering 8. The third measure has notes F1, E1, D1, C1 with fingering 7. The fourth measure has notes B0, A0, G0, F0 with fingering 5. The fifth measure has notes E1, D1, C1, B0 with fingering 9. The sixth measure has notes A0, G0, F0, E0 with fingering 10. The seventh measure has notes D0, C0, B0, A0 with fingering 9. The eighth measure has notes G0, F0, E0, D0 with fingering 8. The ninth measure has notes B0, A0, G0, F0 with fingering 7. The tenth measure has notes E0, D0, C0, B0 with fingering 10. The eleventh measure has notes A0, G0, F0, E0 with fingering 9. The twelfth measure has notes D0, C0, B0, A0 with fingering 8.

The third system of music for Line # 19 consists of two staves. The top staff is in treble clef and contains four measures of music. The first measure has notes G4, A4, B4, C5 with fingerings 1, 2, 3, 1. The second measure has notes B4, A4, G4, F4 with fingerings 2, 2, 3, 1. The third measure has notes E4, D4, C4, B3 with fingering 4. The fourth measure has notes A3, G3, F3, E3 with fingering 1. The bottom staff is in bass clef and contains four measures of music. The first measure has notes G2, F2, E2, D2 with fingering 7. The second measure has notes C2, B1, A1, G1 with fingering 9. The third measure has notes F1, E1, D1, C1 with fingering 10. The fourth measure has notes B0, A0, G0, F0 with fingering 8. The fifth measure has notes E1, D1, C1, B0 with fingering 9. The sixth measure has notes A0, G0, F0, E0 with fingering 10. The seventh measure has notes D0, C0, B0, A0 with fingering 10. The eighth measure has notes G0, F0, E0, D0 with fingering 8. The ninth measure has notes B0, A0, G0, F0 with fingering 12. The tenth measure has notes E0, D0, C0, B0 with fingering 12. The eleventh measure has notes A0, G0, F0, E0 with fingering 12. The twelfth measure has notes D0, C0, B0, A0 with fingering 12.

Line # 20

58

58

7 10 7 8 9 8 7 10 8 12 10 9 12

10 12 10 13 12 13 12 11 14 11 12 9 10 11 12 9

61

61

Line # 21

First system of musical notation for Line # 21, measures 61-64. The top staff is in treble clef with a 4/4 time signature. The bottom staff shows fret numbers and fingering. Measures 61-64 contain various notes and rests, with fingering numbers 1, 2, 3, and 1 indicated above the notes. The bottom staff includes fret numbers 12, 10, 10, 9, 11, 12, 9, 10, 12, 10, 10, 13, 11, 12, 13 and vertical bar lines (V) indicating string changes.

Second system of musical notation for Line # 21, measures 65-68. The top staff continues the melodic line with notes and rests, including a triplet of eighth notes in measure 67. The bottom staff shows fret numbers and vertical bar lines (V). Measures 65-68 contain notes with fret numbers 10, 10, 9, 10, 7, 8, 7, 8, 12, 10, 9, 8, 7, 10, 7, 8 and vertical bar lines (V). A slur with a '3' indicates a triplet in measure 67.

Third system of musical notation for Line # 21, measures 69-72. The top staff continues the melodic line with notes and rests, including a triplet of eighth notes in measure 70. The bottom staff shows fret numbers and vertical bar lines (V). Measures 69-72 contain notes with fret numbers 9, 10, 9, 8, 12, 12, 10, 12, 10, 12, 9, 10, 9, 12, 12, 10 and vertical bar lines (V).

Fourth system of musical notation for Line # 21, measures 73-76. The top staff continues the melodic line with notes and rests, including a triplet of eighth notes in measure 74. The bottom staff shows fret numbers and vertical bar lines (V). Measures 73-76 contain notes with fret numbers 9, 12, 10, 12, 10 and vertical bar lines (V). A slur with an 'S' indicates a slide in measure 73.

Line # 22

The musical score for Line # 22 is presented in a system of four staves. The top staff is a treble clef in 4/4 time, containing a melodic line with fingerings (1, 1, 2, 3, 4, 1, 2, 3, 1, 1, 2, 3, 1, 1, 4, 3, 2) and slurs. The second staff contains a bass line with fret numbers (7, 8, 9, 9, 10, 8, 9, 9, 8, 6, 7, 7, 6, 5, 8, 7, 6) and dynamic markings 'S' and 'V'. The third and fourth staves continue the melodic and bass lines respectively, with further fingerings and fret numbers. The score concludes with a double bar line and repeat signs on the final two staves.

Line # 23

Musical notation for the first system of Line # 23, measures 65-70. The system consists of two staves. The upper staff is in treble clef with a 4/4 time signature. It contains a melodic line with fingerings: 3, 2, 1, 3, 2, 1, 3, 2, 1, 2, 3, 2, 1, 3, 2, 1. The lower staff is in bass clef and contains a bass line with fingerings: 7, 6, 5, 8, 7, 5, 8, 7, 6, 6, 7, 6, 5, 7, 6, 5. The system includes a triplet of eighth notes in both staves at the beginning and various articulation marks such as accents (V), a breath mark (P), and slurs.

Musical notation for the second system of Line # 23, measures 71-76. The system consists of two staves. The upper staff contains a melodic line with fingerings: 1, 2, 3, 1, 1, 4, 2, 1, 1, 2, 3, 1, 1, 4, 3, 2. The lower staff contains a bass line with fingerings: 4, 6, 7, 5, 4, 7, 5, 4, 3, 4, 5, 3, 2, 5, 4, 3. The system includes various articulation marks such as accents (V) and slurs.

Musical notation for the third system of Line # 23, measures 77-82. The system consists of two staves. The upper staff contains a melodic line with fingerings: 1, 4, 2, 1, 1, 3, 2, 1, 1, 4, 1, 2, 3, 4, 3, 2. The lower staff contains a bass line with fingerings: 2, 5, 3, 2, 4, 7, 6, 5, 4, 3, 6, 3, 4, 5, 6, 5, 4. The system includes various articulation marks such as accents (V), a breath mark (P), and slurs.

Musical notation for the fourth system of Line # 23, measures 83-88. The system consists of two staves. The upper staff contains a melodic line with fingerings: 1, 3, 1, 2, 1, 2, 3, 1. The lower staff contains a bass line with fingerings: 3, 5, 2, 3, 2, 5, 5, 3, 3. The system includes various articulation marks such as accents (V), a breath mark (P), and slurs.

Line # 24

1 4 2 #1 1 b4 b3 b2 1 3 2 1 1 4 2 1

V V V V V V V

9 12 10 9 10 13 12 11 10 12 11 10 9 12 10 9

75 1 2 3 4 1 3 1 2 2 3 2 3 1 2 1 1

75 V V V V V V V

8 9 9 10 8 10 7 8 9 10 9 10 7 8 7 5

3 2 1 2 3 2 1 1 4 2 1 3 1 3 1 3

H V H V V V V

5 8 7 5 7 8 7 5 5 8 6 5 7 5 7 5 8

77 1 3 2 1 2 3 2 1 2 3

77 V V V V

7 10 9 7 9 10 9 8 12 12.

Line # 25

The first system of musical notation for Line # 25, measures 1-4. The top staff is in treble clef with a 4/4 time signature. It features a melodic line with fingerings 1, 3, 1, 3 and 1, 3, 1, 3. The bottom staff shows guitar fretboard diagrams with fingerings 10, 12, 9, 12 and 10, 12, 9, 12. A trill is indicated in measure 4 with fingerings 2, 3, 2, 1, 3.

The second system of musical notation for Line # 25, measures 5-8. The top staff continues the melodic line with fingerings 1, 2, 1, 3 and 1, 2, 1, 2, 3, 2, 1. The bottom staff shows guitar fretboard diagrams with fingerings 10, 10, 9, 10 and 7, 8, 7, 10. A trill is indicated in measure 8 with fingerings 3, 2, 1.

The third system of musical notation for Line # 25, measures 9-12. The top staff continues the melodic line with fingerings 4, 3, 2, 1 and 1, 3, 2, 1, 1, 2, 3, 1. The bottom staff shows guitar fretboard diagrams with fingerings 10, 9, 8, 6 and 7, 10, 9, 8, 7, 9, 10, 8, 9, 10, 10, 8.

The fourth system of musical notation for Line # 25, measures 13-16. The top staff continues the melodic line with fingerings 4, 4, 4, 4 and 1, 3, 1, 2, 1, 3, 2, 3, 1, 2, 1. The bottom staff shows guitar fretboard diagrams with fingerings 12, 13, 14, 15, 13 and 12, 15, 13, 14, 12, 15, 14, 15, 12, 13, 12. A trill is indicated in measure 13 with fingerings 3, 2, 1.

Line # 26

The first system of musical notation for Line # 26 consists of two staves. The top staff is in treble clef with a 4/4 time signature. It contains a melodic line with various fingerings (1, 3, 2, 1, 4, 1, 3, 2, 1, 4, 1, 3, 1, 1, 3, 1, 3, 1, 2) and slurs. The bottom staff shows guitar-specific markings: 'H' for harmonic, 'V' for vibrato, and 'P' for palm mute. Fingering numbers 5, 8, 7, 5, 9, 5, 8, 7, 5, 9, 5, 7, 5, 10, 8, 10, 7, 8 are placed below the notes.

The second system of musical notation continues the piece. The top staff features fingerings (2, 1, 3, 2, 1, 3, 2, 1, 1, 3, 2, 1, 1, 3, 2, 1) and slurs. The bottom staff includes guitar markings 'S' for sustain, 'V' for vibrato, and 'P' for palm mute. Fingering numbers 9, 9, 8, 7, 10, 9, 8, 7, 10, 9, 8, 7, 10, 9, 7 are shown below the notes.

The third system of musical notation continues the piece. The top staff features fingerings (2, 1, 3, 2, 1, 3, 2, 1, 2, 1, 3, 2, 1, 3, 1, 2) and slurs. The bottom staff includes guitar markings 'V' for vibrato. Fingering numbers 8, 7, 10, 9, 7, 10, 9, 7, 8, 7, 10, 9, 7, 10, 7, 8 are shown below the notes.

The fourth system of musical notation concludes the line. The top staff features fingerings (3, 1, 2, 3, 1, 3, 1, 2, 2, 2, 3, 1, 4, 1) and slurs. The bottom staff includes guitar markings 'V' for vibrato. Fingering numbers 9, 7, 10, 10, 8, 10, 7, 8, 9, 10, 10, 8, 12, 10 are shown below the notes.

Line # 27

The first system of musical notation for Line # 27 consists of two staves. The top staff is in treble clef with a 4/4 time signature. It contains four measures of music with various note values and rests. Above the notes are fingerings: 1, 4, 2, 1, 4, 1, 4, 2, 1, 4, 1, 4, 2, 1, 2. There are also slurs and a triplet bracket under the first three notes of the first measure. The bottom staff is a bass line with fret numbers: 5, 8, 6, 5, 8, 4, 8, 6, 5, 8, 5, 8, 6, 5, 8, 6, 5, 7. Above the bass line are letters H, V, H, V, H, V, V, V, V, S.

The second system of musical notation for Line # 27 consists of two staves. The top staff is in treble clef with a 4/4 time signature. It contains four measures of music with various note values and rests. Above the notes are fingerings: 1, 2, 1, 4, 3, 2, 1, 4, 2, 1, 4, 2, 1, 4, 1, 1. There are also slurs and a triplet bracket under the first three notes of the first measure. The bottom staff is a bass line with fret numbers: 6, 8, 7, 11, 10, 9, 8, 12, 10, 9, 12, 10, 9, 12, 9, 10. Above the bass line are letters V, V, V, V, V, V, V, V, V, S.

The third system of musical notation for Line # 27 consists of two staves. The top staff is in treble clef with a 4/4 time signature. It contains four measures of music with various note values and rests. Above the notes are fingerings: 1, 4, 2, 1, 1, 4, 3, 2, 3, 1, 2, 1. There are also slurs and a triplet bracket under the first three notes of the first measure. The bottom staff is a bass line with fret numbers: 11, 14, 12, 11, 10, 13, 12, 11, 10, 11, 10, 11, 8, 9, 8. Above the bass line are letters S, V, V, V, V, V, V, V.

The fourth system of musical notation for Line # 27 consists of two staves. The top staff is in treble clef with a 4/4 time signature. It contains four measures of music with various note values and rests. Above the notes are fingerings: 3, 2, 1, 4, 3, 2, 1, 1. There are also slurs and a triplet bracket under the first three notes of the first measure. The bottom staff is a bass line with fret numbers: 8, 9, 8, 7, 10, 9, 8, 6, 7. Above the bass line are letters H, V, V, V.

Line # 28

3 4 1 2 4 1 2 3 1 4 4 4 4 2 1 4 3 2

V V V V V S S S V V V

4 5 2 3 5 2 4 5 3 5 6 7 8 6 5 8 7 6

3

1 2 3 1 1 4 2 1 1 2 3 1 1 4 3 2

V V V V V V V

5 6 7 5 4 7 5 4 3 4 5 3 2 5 4 3

1 4 2 1 1 3 2 1 4 2 1 3 1 2 1 3

V V V V V V V

2 5 3 2 4 7 6 5 10 8 7 10 8 9 7 10

1 2 3 3 2 1 2 3 1 3 1 3 1 2 1 2 3 1 1 3 1 3 1

V V V V V V V V V S V V V

7 8 9 10 9 8 12 12 10 12 10 12 9 10 9 12 12 10 9 12 10 12 10

Line # 29

4 2 1 4 1 4 2 1 4 1 3 2 1 2 2 3 1

V H V H V

10 8 7 10 7 10 8 7 10 7 10 9 8 9 10 10 8

3

4 1 1 4 3 2 1 4 3 2 1 2 1 3 1 1

V 12 9 10 13 V 12 11 10 13 V 12 11 10 11 V 10 13 10 11

1 3 2 1 2 3 2 1 4 2 1 3 1 2 1 3

V 12 15 14 12 V 14 15 14 13 V 16 14 13 15 V 13 14 13 16

2 3 2 1 4 3 2 1 2 1 3 1 1 3 1/4

V 15 16 15 14 V 17 16 15 13 H 14 13 15 V 13 13 16 1/4

Line # 30

2 3 2 1 1 4 2 1 3 1 2 1 3 2 1 1 3

V V V V V V V

6 7 6 5 5 8 6 5 7 5 6 5 8 7 6 5 8

2 3 2 1 4 4 3 2 1 3 2 1 1 3 2 1

V V V V V V V

7 8 7 6 9 10 9 8 7 10 9 8 7 10 9 7

2 3 2 1 1 4 2 1 3 1 2 1 3 1 3 1 3

V V V V V V V

9 10 9 8 8 11 9 8 10 8 9 8 11 10 12 9 12

1 3 1 3 1 3 1 3 2 3 1 3 2 1 1 2 1 3 1 2 1 3 1 2 3

V V V V V V V V V V V V V V V

10 12 9 12 10 12 10 13 12 12 10 13 12 10 9 10 9 12 10 11 10 13 10 11 12

Line # 31

The first system of musical notation for Line # 31 consists of two staves. The upper staff is in treble clef with a 4/4 time signature. It contains a sequence of notes with fingerings: 4, 1, 2, 3, 4, 3, 2, 1, 4, 3, 2, 1, 4, 3, 2. The lower staff is in bass clef and contains corresponding notes with fingerings: 6, 3, 4, 5, 6, 5, 4, 3, 5, 4, 3, 2, 5, 4, 3. Vertical lines connect the notes between the two staves, and there are 'V' markings above the lower staff notes.

The second system of musical notation for Line # 31 consists of two staves. The upper staff has notes with fingerings: 1, 3, 2, 1, 1, 2, 3, 1, 2, 2, 3, 1, 4, 3, 2, 1, 3. The lower staff has notes with fingerings: 2, 5, 4, 3, 2, 4, 5, 3, 4, 5, 5, 3, 8, 7, 6, 5, 8. There are 'V' markings above the lower staff notes, and a 'P' marking above the final note of the lower staff. A slur with a '3' indicates a triplet over the last three notes of the lower staff.

The third system of musical notation for Line # 31 consists of two staves. The upper staff has notes with fingerings: 1, 2, 1, 3, 2, 1, 1, 2, 1, 4, 1, 2, 3, 2, 1, 4. The lower staff has notes with fingerings: 6, 6, 5, 8, 7, 5, 3, 4, 3, 6, 3, 4, 5, 4, 2, 5. There are 'V' markings above the lower staff notes.

The fourth system of musical notation for Line # 31 consists of two staves. The upper staff has notes with fingerings: 2, 1, 3, 2, 1, 4, 2, 1, 4, 3, 2, 1, 4, 2, 1. The lower staff has notes with fingerings: 3, 2, 5, 4, 2, 5, 3, 2, 5, 4, 3, 2, 5, 3, 2. There are 'V' markings above the lower staff notes.

The fifth system of musical notation for Line # 31 consists of two staves. The upper staff has notes with fingerings: 4, 1, 2, 1, 2, 3, 1, 3, 1, 3, 2, 3, 1, 2, 1, 3, 2. The lower staff has notes with fingerings: 5, 2, 3, 2, 5, 5, 3, 6, 4, 6, 5, 6, 3, 4, 3, 6, 5. There are 'V' markings above the lower staff notes, and a 'P' marking below the lower staff notes.

Line # 32

This musical score is for a piece in 4/4 time, starting with a treble clef. The notation is organized into six systems, each consisting of a melodic line and a corresponding fingering line. Fingerings are indicated by numbers 1-4 above notes and 5-10 below notes. The score includes various performance instructions: 'V' for vibrato, 'S' for slurs, and 'H' and 'P' for dynamics. A large '6' is placed below the final system, indicating a six-measure rest. The piece concludes with a double bar line.

System 1: Melodic line: 1 4 2 1 4 1 3 2 1 4 1 1 1 3 2 1. Fingering line: 5 8 6 5 8 5 6 6 5 8 5 6 7 10 9 8.

System 2: Melodic line: 2 2 3 1 4 1 4 1 3 1 2 1 3 2 1. Fingering line: 9 10 10 8 12 10 13 11 10 12 10 11 10 13 12 11.

System 3: Melodic line: 1 4 2 1 1 2 1 1 2 3 1 3 2 1 3. Fingering line: 10 13 11 10 10 11 10 10 13 13 11 14 13 11 10 12.

System 4: Melodic line: 1 3 2 1 1 3 2 1 2 2 3 2 1 3 2 1. Fingering line: 10 11 10 8 7 10 9 7 8 7 10 9 7 10 9 8.

System 5: Melodic line: 1 3 2 1 2 2 3 1 1 2 3 4 3 2 1 3 1 2 1 3 2 3 1 2 1 1. Fingering line: 7 10 9 8 9 10 10 8 7 8 9 10 9 8 7 10 8 9 7 10 9 10 7 8 7 5.

System 6: Dynamics: S H H H P P P. A large '6' is placed below the system, indicating a six-measure rest.